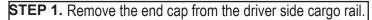

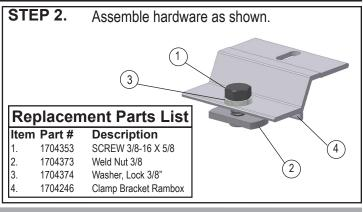

## **NOTICE** ASSEMBLY OF DODGE RAMBOX<sup>TM</sup> COVER TO TRUCK

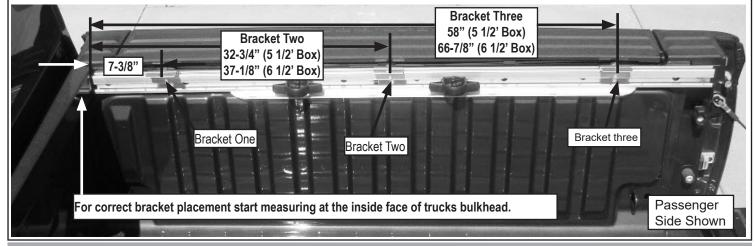


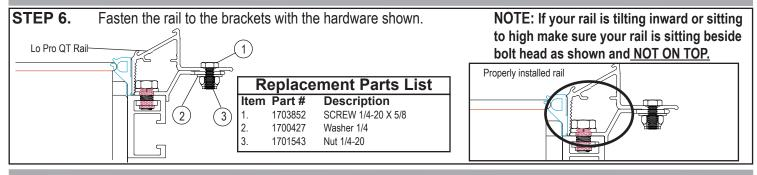






**STEP 5.** Starting from the front bulkhead of the Rambox<sup>™</sup> place brackets at the dimensions shown and then tighten.





## STEP 7.

Follow steps 1 through 6 to mount the driver side rail. After the side rails are attached insert the plastic cargo rail end caps. Refer to the owners manual for instructions on how to attach the cover assembly and for other operations of the truck bed cover.

